

# Guam COVID-19 Situation Report - 173 March 12-October 22, 2020

COVID-19 Case Count\* Total Today Past 7 days COVID-19 Cases 4,056 88 621 Confirmed cases 4,037 87 613 Probable cases 19 8 1

\*https://wwwn.cdc.gov/nndss/conditions/coronavirus-disease-2019-covid-19/case-definition/2020/08/05/-CSTE/CDC COVID-19 case definition (August 5, 2020)

#### Summary

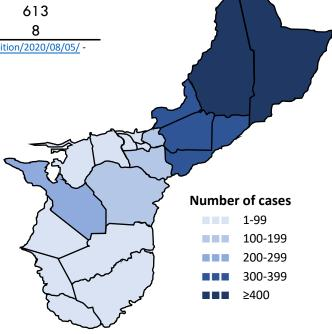
As of October 22, 2020, there have been 4,056 cases of COVID-19 reported on Guam. Eighty-eight (88) new cases of COVID-19 were reported to DPHSS on October 21: 87 confirmed cases and 1 probable case. As reported in yesterday's situation report, one COVID-19 case was identified and reported deceased on October 21 and is now included in the case count.

New confirmed cases reported today: 49 cases tested positive at GPHL, 13 tested positive at DoD, 10 tested positive at GRMC, 6 tested positive at AMC, 4 tested positive at DLS, 4 tested positive at GMHA, and 1 tested positive at Guam Radiology Consultants.

New probable cases reported today: one case tested positive by antigen testing at IHP.

Sixteen (16) cases were identified through contact tracing. Seventy-three (73) cases were reported released from isolation.

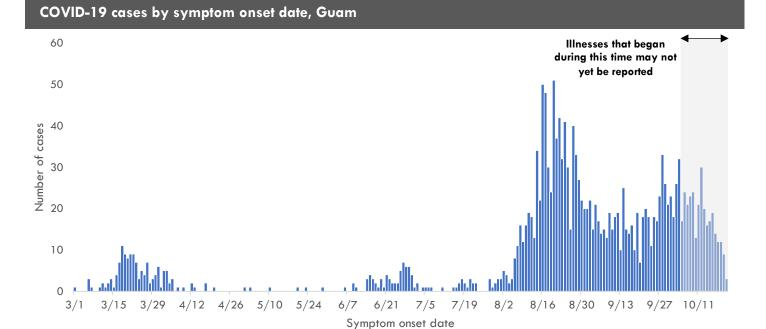
Negative antigen tests conducted at IHP from 9/29 to 10/21 were reported to DPHSS on 10/22 and are included in today's count.



COVID-19 Cases
Primary Reported Residence

COVID-19 Testing on Guam**	Total	New tests reported today	Percent positive
COVID-19 Tests	62,488	1,045	6.5%
Molecular Tests	61,998	798	6.5%
Antigen Tests	287	246	6.6%
Serology Tests	203	1	3.0%

<sup>\*\*</sup>See COVID-19 Testing Breakdown for all testing definitions. New tests reported reflects the number of tests reported to DPHSS since the previous report and does not necessarily indicate the number of samples run in the same time frame. Negative antigen tests conducted by ExpressCare have not yet been reported to DPHSS.

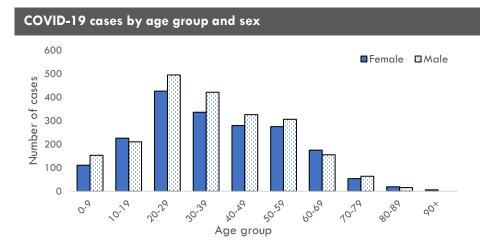




# Guam COVID-19 Situation Report - 173 March 12—October 22, 2020

Case Breakdown						
Status	Sex			Current isolation location		
COVID-19 deaths	69	Female	1,908	Hospital	<i>7</i> 1	
Cases in active isolation†	1,516	Male	2,148	Home	1 <b>,</b> 21 <i>7</i>	
Cases not in isolation§	2,471	Age Group		Isolation facility	189	
Civilian	3,762	0-9	264	Military	39	
Military service member	294	10-19	436	Epi-Link to COVID-19 case**		
Travel History <sup>11</sup>	182	20-29	921	Household contact	1,124	
US	153	30-39	757	Community contact	<i>75</i> 9	
Dubai	2	40-49	606	Workplace contact	350	
Japan	1	50-59	581	Healthcare contact	60	
Mexico	1	60-69	330	Residence		
Philippines	27	70-79	118	North	2,283	
Singapore	1	80-89	35	Central	1,074	
Identified in quarantine	153	90+	8	South	503	
Note: Data for recent cases are preliminary and are updated based on findings from case				Homeless	4	

Note: Data for recent cases are preliminary and are updated based on findings from case investigations. Residence under investigation for 92 cases.



† Cases that test positive for COVID-19 through follow-up molecular testing return to active isolation.

100

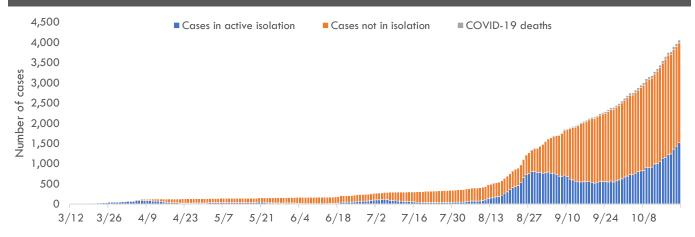
Non-resident

§ Cases not in isolation indicates the number of COVID-19 cases that are no longer in active isolation based on criteria outlined on page 4. Generally, the criteria assess time since COVID-19 symptom resolution and the date of their most recent positive diagnostic test to qualify for release from isolation.

 $\P$  In the 14 days before symptom onset. Some cases traveled to more than one country.

\*\* Some cases have more than one link to other COVID-19 cases.

### Number of cases in active isolation, cases not in isolation, and COVID-19 deaths, Guam





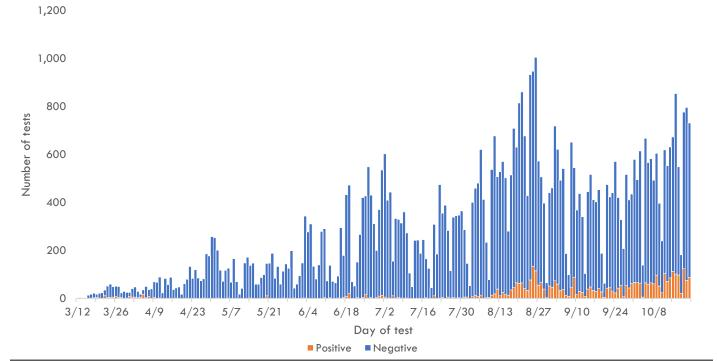
### Guam COVID-19 Situation Report - 173 March 12-October 22, 2020

#### **COVID-19 TESTING BREAKDOWN**

MOLECULAR TESTS	TOTAL	TOTAL POSITIVES*	NEW TESTS	NEW POSITIVES
Guam Public Health Laboratory	32,888	2,124	380	49
Diagnostic Laboratory Services	8,781	637	115	4
Department of Defense	8,153	521	110	13
Guam Memorial Hospital Authority	5,820	300	34	4
Guam Regional Medical City	3 <b>,</b> 871	214	80	10
Private Clinics**	2,468	239	79	7
Guam National Guard Laboratory	1 <i>7</i>	0	0	0
SEROLOGY TESTS	TOTAL	TOTAL POSITIVES	<b>NEW TESTS</b>	NEW POSITIVES
Diagnostic Laboratory Services	195	6	1	0
Department of Defense	8	0	0	0
ANTIGEN TESTS	TOTAL	TOTAL POSITIVES	<b>NEW TESTS</b>	NEW POSITIVES
Private Clinics***	287	19	246	1

Total tests is defined as the number of tests with conclusive results not including follow-up testing for known COVID-19 cases. New tests reported today is defined as the total tests reported to DPHSS since the last Situation Report. Percent positive is defined as number of people with a positive test result, out of all people with COVID-19 testing. Total positives is defined as the number of people with a positive test result.

#### COVID-19 testing by day of test, Guam



TOTAL	10/21/20
10,156	104
3,590	11
1,352	16
	10,156 3,590

Note: Data for recent cases are preliminary and are updated based on findings from case investigations.

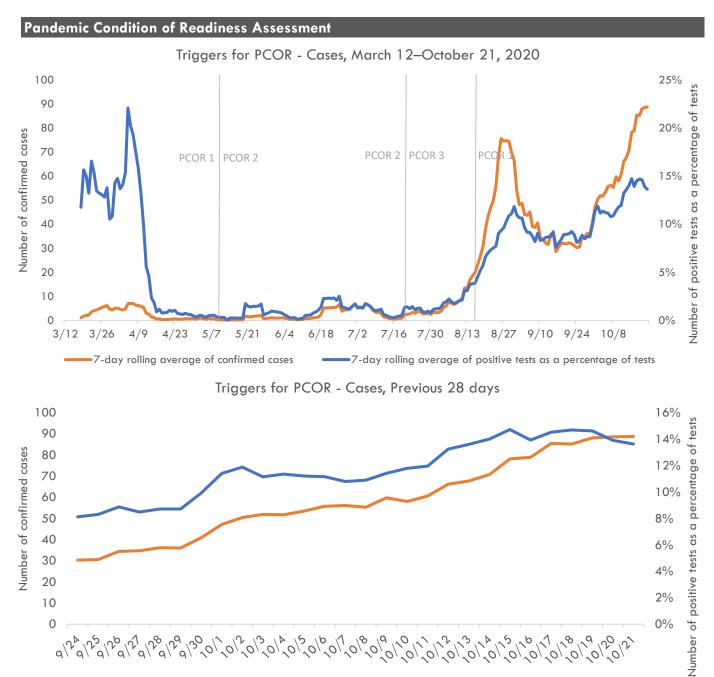
<sup>\*</sup>Two additional confirmed cases tested positive through molecular testing at an out-of-state laboratory.

<sup>\*\*</sup>Clinics included: American Medical Center, Guam Medical Care, Guam Radiology Consultants, and One Love Pediatrics.

<sup>\*\*\*</sup>Clinics included: ExpressCare, IHP Medical Group and Guam Medical Care.



# Guam COVID-19 Situation Report - 173 March 12-October 22, 2020



#### † Criteria for release from isolation

For persons with mild to moderate illness who are not severely immunocompromised:

7-day rolling average of confirmed cases

For persons having symptoms: At least 3 days have passed since recovery defined as resolution of fever without the use of fever-reducing medications and improvement in respiratory symptoms (e.g., cough, shortness of breath) and any other symptoms attributed to COVID-19 AND at least 10 days have passed since symptoms first appeared—or since recurrent symptoms appeared—AND at least 10 days have passed since the date of their first (or most recent) positive COVID-19 diagnostic test.

7-day rolling average of positive tests as a percentage of tests

For persons without symptoms: At least 10 days have passed since the date of their first (or most recent) positive COVID-19 diagnostic test assuming they have not subsequently developed symptoms since their positive test.

For persons with severe to critical illness or who are severely immunocompromised:

For persons having symptoms: At least 10 days have passed since symptoms first appeared, up to 20 days.

For persons without symptoms: At least 10 days have passed since the date of their first positive COVID-19 diagnostic test, up to 20 days.